

Technical Publications

Direction No 2284741ADF

Release 3.11 and 4.1

CentricityTM RIS*i*DICOM Conformance Statement

© Copyright 2005 by General Electric Healthcare

Table of Contents

1	Intr	oduction	4
	1.1	Overview	4
	1.2	OVERALL DICOM CONFORMANCE STATEMENT DOCUMENT	STRUCTURE 4
	1.3	INTENDED AUDIENCE	6
	1.4	SCOPE AND FIELD OF APPLICATION	
	1.5	IMPORTANT REMARKS	
	1.6	REFERENCES	
	1.7	DEFINITIONS	
	1.8	SYMBOLS AND ABBREVIATIONS	9
2	Sun	nmary	10
3	Med	doraCOM Server	12
		Implementation Model	
		.1 Application Data Flow Diagram	12
	_	.2 Functional Definition of AE	13
	3.1	.3 Sequencing of Real-World Activities	13
	3.2	Application Entity Specification	14
	3.2	.1 Association Establishment Policies	14
	3.2	.2 Association Acceptance Policy	15
4	Мес	doraCOM Image Query/Retrieve services	22
	4.1		22
	4.1	.1 Application Data Flow Diagram	22
	4.1	.2 Functional Definition of AE	23
	4.1.	.3 Sequencing of Real-World Activities	23
	4.2	Application Entity Specification	23
	4.2	. I Association Establishment Policies	23
		.2 Association Initiation Policy	
5	Med	doraCOM Image Storage for key images	27
	5.1	Implementation model	
	5.1		27
	5.1		28
	5.1	.3 Sequencing of Real-World Activities	28
	5.2	Application Entity Specifications	28
	5.2	.1 Association Establishment Policies	29
	5.2	.2 Association Acceptance Policy	30
6	Med	doraCOM PPS MANAGER	34
	6.1	Implementation Model	
	6.1		34
	6.1	.2 Functional Definition of AE	35
	6.1	.3 Sequencing of Real-World Activities	35

6.2 A	Application Entity Specification	35
6.2.1	Association Establishment Policies	36
6.2.2	Association Acceptance Policy	36
6.2.3	Association Initiation Policy	45
7 Comm	nunication Profiles	47
7.1 S	supported Communication Stacks	47
7.1.1	TCP/IP Stack	47
7.1.2	Physical Media Support	47
8 Config	guration	48
9 Suppo	ort of Extended Character Sets	49
10 Cod	les and Controlled Terminology	50
11 Sec	urity profiles	51

1 INTRODUCTION

1.1 OVERVIEW

This DICOM Conformance Statement is divided into sections as described below:

Section 0(Introduction) describes the overall structure, intent, and references for this Conformance Statement **Section 2 (Summary)** gives a summary of all DICOM services that Centricity RISi supports and the references to the Chapters where the conformance statement of these services are present.

Section 3 (MedoraCOM Server) specifies the Centricity RISi compliance to DICOM requirements for Basic Modality Worklist SOP Class and Basic Study Content Notification SOP Class.

Section 4 (MedoraCOM Image Query / Retrieve) specifies the Centricity RISi compliance to DICOM requirements for Image Query / Retrieve SOP Classes.

Section 5 (MedoraCOM Image Storage for Key Images) specifies the Centricity RISi compliance to DICOM requirements for Image Storage SOP Classes.

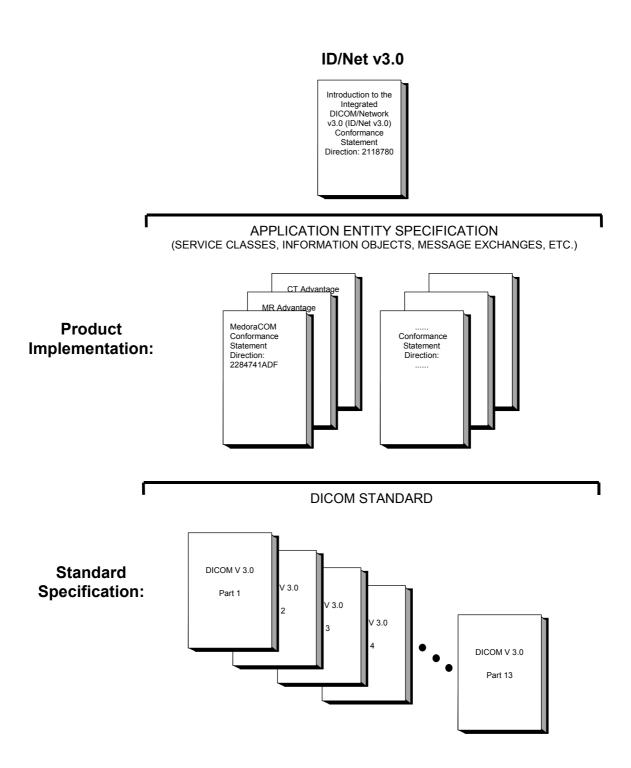
Section 6 (MedoraCOM PPS Manager) specifies the Centricity RISi compliance to DICOM requirements for Modality Performed Procedure Step SOP Classes.

Section 7 - 9 give the general information applied to all of the services described in sections 3 - 6, like network interface, configuration, character set support, etc.

1.2 OVERALL DICOM CONFORMANCE STATEMENT DOCUMENT STRUCTURE

The Documentation Structure of the GE Conformance Statements and their relationship with the DICOM v3.0 Conformance Statements is shown in the illustration below.

Illustration 1-1



This document specifies the DICOM v3.0 implementation. It is entitled:

MedoraCOM - RIS-PACS Communication Manager 3.10

Conformance Statement for DICOM v3.0 Direction

This DICOM Conformance Statement documents the DICOM v3.0 Conformance Statement and Technical Specification which are required to interoperate with the GE network interface. Introductory information, which is applicable to all GE Conformance Statements, is described in the document:

Introduction to the Integrated DICOM/Network v3.0 (ID/Net v3.0) Conformance Statement

Direction: 2118780.

This Introduction familiarises the reader with DICOM terminology and general concepts. It should be read prior to reading the individual products' GE Conformance Statements. The GE Conformance Statement, contained in this document, also specifies the Lower Layer communications, which it supports (e.g., TCP/IP). However, the Technical Specifications are defined in the DICOM v3.0 Part 8 standard.

For more information including Network Architecture and basic DICOM concepts, please refer to the Introduction.

For the convenience of software developers, there is "collector" Direction available. By ordering the collector, the Introduction described above and all of the currently published GE Product Conformance Statements will be received. The collector Direction is:

ID/Net v3.0 Conformance Statements

Direction: 2117016

For more information regarding DICOM v3.0, copies of the Standard may be obtained on the Internet at http://medical.nema.org. Comments on the standard may be addressed to:

DICOM Secretariat NEMA 1300 North 17th Street Suite 1847 Rosslyn, VA 22209

USA

Phone: (703) 841-3200

1.3 INTENDED AUDIENCE

The reader of this document is concerned with software design and/or system integration issues. It is assumed that the reader of this document is familiar with the DICOM v3.0 Standards and with the terminology and concepts, which are used in those Standards.

If readers are unfamiliar with DICOM v3.0 terminology they should first refer to the document listed below, then read the DICOM v3.0 Standard itself, prior to reading this DICOM Conformance Statement document.

Introduction to the Integrated DICOM/Network v3.0 (ID/Net v3.0)

Conformance Statement Direction: 2118780

1.4 SCOPE AND FIELD OF APPLICATION

It is the intent of this document, in conjunction with the *Introduction to the Integrated DICOM/Network v3.0 (ID/Net v3.0) Conformance Statement, Direction: 2118780*, to provide an unambiguous specification for GE implementations. This specification, called a Conformance Statement, includes a DICOM v3.0 Conformance Statement and is necessary to ensure proper processing and interpretation of GE medical data exchanged using DICOM v3.0. The GE Conformance Statements are available to the public.

The reader of this DICOM Conformance Statement should be aware that different GE devices are capable of using different Information Object Definitions. For example, a GE CT Scanner may send images using the CT Information Object, MR Information Object, Secondary Capture Object, etc. Included in this DICOM Conformance Statement are the Module Definitions, which define all data elements used by this GE implementation. If the user encounters unspecified private data elements while parsing a GE Data Set, the user is well advised to ignore those data elements (per the DICOM v3.0 standard). Unspecified private data element information is subject to change without notice. If, however, the device is acting as a "full fidelity storage device", it should retain and re-transmit all of the private data elements, which are sent by GE devices.

1.5 IMPORTANT REMARKS

The use of these DICOM Conformance Statements, in conjunction with the DICOM v3.0 Standards, is intended to facilitate communication with GE imaging equipment. However, by itself, it is not sufficient to ensure that inter-operation will be successful. The user (or user's agent) needs to proceed with caution and address at least four issues:

- Integration The integration of any device into an overall system of interconnected devices goes beyond the scope of standards (DICOM v3.0), and of this introduction and associated DICOM Conformance Statements when interoperability with non-GE equipment is desired. The responsibility to analyse the applications requirements and to design a solution that integrates GE imaging equipment with non-GE systems is the user's responsibility and should not be underestimated. The user is strongly advised to ensure that such an integration analysis is correctly performed.
- Validation Testing the complete range of possible interactions between any GE device and non—GE devices, before the connection is declared operational, should not be overlooked. Therefore, the user should ensure that any non—GE provider accepts full responsibility for all validation required for their connection with GE devices. This includes the accuracy of the image data once it has crossed the interface between the GE imaging equipment and the non—GE device and the stability of the image data for the intended applications. Such a validation is required before any clinical use (diagnosis and/or treatment) is performed. It applies when images acquired on GE imaging equipment are processed/displayed on a non-GE device, as well as when images acquired on non-GE equipment is processed/displayed on a GE console or workstation.
- **Future Evolution** GE understands that the DICOM Standard will evolve to meet the user's growing requirements.

GE is actively involved in the development of the DICOM v3.0 Standard. DICOM v3.0 will incorporate new features and technologies and GE may follow the evolution of the Standard. The GE protocol is based on DICOM v3.0 as specified in each DICOM Conformance Statement. Evolution of the Standard may require changes to devices, which have implemented DICOM v3.0. In addition, GE reserves the right to discontinue or make changes to the support of communications features (on its products) reflected on by these DICOM Conformance Statements. The user should ensure that any non-GE provider, which connects with GE devices, also plans for the future evolution of the DICOM Standard. Failure to do so will likely result in the loss of function and/or connectivity as the DICOM Standard changes and GE Products are enhanced to support these changes.

- To be informed of the evolution of the implementation described in this document, the User is advised to regularly check the GE Internet Server http://www.ge.com/dicom.
- Interaction It is the sole responsibility of the non-GE provider to ensure that communication with the interfaced equipment does not cause degradation of GE imaging equipment performance and/or function.

1.6 REFERENCES

A list of references, which is applicable to all GE Conformance Statements, is included in the *Introduction to the Integrated DICOM/Network v3.0 (ID/Net v3.0) Conformance Statement, Direction:* 2118780.

The information object implementation refers to DICOM PS 3.3 (Information Object Definition).

1.7 DEFINITIONS

A set of definitions which is applicable to all GE Conformance Statements is included in the *Introduction to the Integrated DICOM/Network v3.0 (ID/Net v3.0) Conformance Statement, Direction:* 2118780.

1.8 SYMBOLS AND ABBREVIATIONS

A list of symbols and abbreviations which is applicable to all GE Conformance Statements is included in the *Introduction to the Integrated DICOM/Network v3.0 (ID/Net v3.0) Conformance Statement, Direction: 2118780.*

Nevertheless there are the following abbreviations used in this document:

- MCSRV MedoraCOM SeRVer
- MCWLP MedoraCOM WorkList Provider
- MCSCNP MedoraCOM Study Content Notification Provider
- MCQRS MedoraCOM Query/Retrieve Services
- MCKISMedoraCOM Key Image Store
- MCPPS MedoraCOM PPS Manager

2 SUMMARY

This document is the DICOM Conformance Statement for MedoraCOM. MedoraCOM is the DICOM 3.0 conformant connectivity package for Centricity RISi. As MedoraCOM is available on different operating system platforms there are however some differences in implementation and not all of these operating system dependant editions support all of the DICOM Service Classes listed below. Even if all editions provide the service class there may be some differences in implementation. The main deviations are between MedoraCOM running on Windows® and MedoraCOM running on Unix derivatives. If there are differences in implementation there will be some remarks in the chapters describing the DICOM service classes. In summary MedoraCOM supports the following DICOM functions for the demographic data exchange, work flow management and image communication:

- Service Class Provider (SCP) of the DICOM Verification Service Class
- Service Class User (SCU) of the DICOM Verification Service Class
- Service Class Provider (SCP) of the DICOM Basic Modality Worklist Service Class
- Service Class Provider (SCP) of the DICOM Basic Study Content Notification Service Class
- Service Class Provider (SCP) of the DICOM Storage Service Class¹
- Service Class User (SCU) of the DICOM Query / Retrieve Service Class
- Service Class User (SCU) of the DICOM Modality Performed Procedure Step Service Class
- Service Class Provider (SCP) of the DICOM Modality Performed Procedure Step Service Class

These DICOM services have been implemented in a number of applications, which can be configured, to share the same DICOM Application Entity Title or use their own DICOM Application Entity Titles. In MedoraCOM, all DICOM applications are configured to support the same DICOM Application Entity. In this text, we use the term *MedoraCOM Application Entity* to refer to this global Application Entity. All MedoraCOM DICOM applications share the same *MedoraCOM DICOM Application Entity Title*.

This text presents the DICOM Conformance Statement information of these applications in several chapters organised logically according to their functionality. In the following, a brief road map to these chapters is given to facilitate the reading of this document:

MedoraCOM Server

This chapter includes the SCP of the following service classes:

Basic Modality Worklist

This chapter includes the SCP of the DICOM Basic Modality Worklist Service Class for modality worklist sending after having received a request from a remote DICOM application entity.

¹ For receiving so called key images or significant images only

Basic Study Content Notification

This chapter includes the SCP of the DICOM Basic Study Content Notification Service Class for study content notification receiving from a remote DICOM node.

• Image Query & Retrieve

This chapter includes the SCU of the DICOM Query & Retrieve Service Class for either Centricity RISi users or internal server processes to query/retrieve image information/images from a remote DICOM Query & Retrieve Service Class Provider.

Image Storage

This chapter includes the SCP of the DICOM Storage Service Class for image receiving from a remote DICOM node. The DICOM Storage Service Class is only supported by the Windows® edition of MedoraCOM. This component has been implemented to receive key images, which are specified as significant images.

Modality Performed Procedure Step (MPPS)

This chapter includes the SCP and the SCU of the DICOM Modality Performed Procedure Step Service Class. The Modality Performed Procedure Step MPPS Service Class is only supported by the Windows® edition of MedoraCOM. This component has been implemented to provide reception of information related to a performed procedure step from medical modalities or other systems that are acting as an SCU of the Modality Performed Procedure Step Service Class. Furthermore the MedoraCOM PPS manager is able to forward the received information to a third system in order to fulfil the requirements to a PPS manager in terms of IHE.

3 MEDORACOM SERVER

This chapter gives the technical specification of the MedoraCOM Server (MCSRV) - a part of the DICOM communication interface of GE's Radiology Information System Centricity RISi.

As MCSRV is not a stand-alone process on the respective system environment, it is part of the so-called "MedoraCOM Server" process.

MCSRV provides access to a worklist database maintained in Centricity RISi using DICOM protocols and messages. More specifically, it implements the Modality Worklist Management SOP Class as an SCP. As a second functionality MCSRV provides access to a RIS database maintained in Centricity RISi using DICOM protocols and messages. More specifically, it also implements the Study Content Notification SOP Class as an SCP.

MCSRV supports a single application entity (AE).

3.1 IMPLEMENTATION MODEL

MedoraCOM is implemented as a collection of one or several components and each of these components provide the support of one or several DICOM Service Classes - SOPs. With this component architecture, MedoraCOM can be configured as really demanded in a concrete installation site. The components can be configured as separate DICOM Application Entities, or they can share one same AE Title. In the first case, MedoraCOM supports multiple AE Titles and in the later case MedoraCOM supports one AE Title.

Usually, all components of MedoraCOM share one same AE Title and MedoraCOM appears as one DICOM application. The installation manual of MedoraCOM provides the configuration information of a concrete installation.

The component MCSRV has been implemented to act as a Service Class Provider (SCP) of the DICOM Standard Basic Worklist Management Service Class and the Basic Study Content Notification SOP Class. In a client-server-environment, a DICOM SCP acts as a server. In the MedoraCOM documents, therefore, MCSRV may be also called MedoraCOM Server. The application is either a UNIX® application and can run on most UNIX® platforms or a Windows® process to run on a Windows® system.

The MedoraCOM Server supports one AE Title. The AE Title can be the same AE Title that other components of MedoraCOM support, or another specialised AE Title.

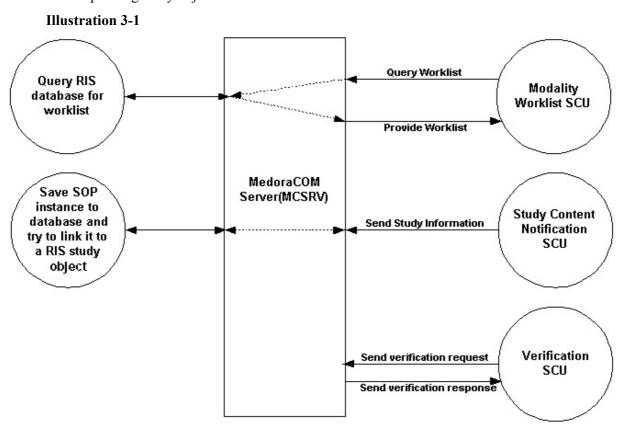
3.1.1 Application Data Flow Diagram

MedoraCOM Server is either a WIN 32 process controlled by the RIS-PACS Communication Manager service able to run on a Microsoft Windows® machine or on a Unix machine.

MedoraCOM Server may be automatically started when the machine is booted or it may be started when the Centricity RISi server processes are launched what means that no user login is required.

A remote DICOM Application Entity initiates an association for DICOM Modality Worklist Service Class to MedoraCOM. When MCSRV accepts the association, the remote AE transmits the DICOM information objects within the worklist request to MCSRV. Using these attributes MCSRV queries the Centricity RISi database for worklist according to the matching keys given in the worklist request. Afterwards MCWLP transmits the worklist item(s) within the worklist response back to the remote DICOM node

A remote DICOM Application Entity initiates an association for DICOM Study Content Notification to MedoraCOM. When MCSRV accepts the association, the remote AE transmits the study information to MCSRV. If an SOP instance is successfully received on the association, MCSRV saves the study information in the Centricity RISi database and tries to build a link between the received data and the corresponding study object in the RIS.



3.1.2 Functional Definition of AE

After being started, MCSRV is always waiting for an association request from a remote DICOM application entity. MCSRV will accept an association with the supported SOP classes only for those remote DICOM applications, which are specified in the configuration of MedoraCOM. This means that not all remote DICOM application entities are permitted for example to query a modality worklist from MedoraCOM.

3.1.3 Sequencing of Real-World Activities

3.1.3.1 Basic Modality Worklist

With the Centricity RISi application a radiological examination can be scheduled either by user interaction or by receiving the data by the HIS interface. Based on these actions a study object is created in the RIS and stored in the RIS database. Based on the configuration of the basic data "workplace" and "medical device" and the dependence between these data also a worklist item is created in the RIS database. In the configuration of the medical device also the DICOM application entity title of the remote modality worklist SCU has to be specified.

Note: Centricity RISi and MedoraCOM support multiple scheduled AE titles per study object. Therefore a single RIS study object can be available as a worklist item in the responses of different modality worklist SCUs. This option may be very useful for scenarios in which the user is not able to decide on what imaging equipment the examination shall take place at the time the study is scheduled.

From the time on the patient is admitted the study will appear in every worklist message, which is transmitted if the given matching keys of a worklist request match the study parameters. After the status of the RIS study object has changed to completed, the study will be no longer included as an item in the worklist message.

3.1.3.2 Basic Study Content Notification

If MCSRV receives a valid Study Content Notification SOP instance, the related tables of the database will be updated to keep the track of the images archived in the client's data. Using the information in the database tables, Centricity RISi users can retrieve these images at any later time.

3.2 APPLICATION ENTITY SPECIFICATION

MCSRV is one functional component of MedoraCOM and supports the DICOM Basic Worklist Service Class and the DICOM Study Content Notification SOP Class. All operational parameters (such as AE titles, port numbers) can be accessed and changed by using the MedoraCOM Monitor application on a Windows® based system or by editing configuration files on Unix based systems.

MCSRV provides Standard Conformance to the following DICOM 3.0 SOP Class as an SCP:

SOP Class NameSOP Class UIDRoleModality Worklist Management1.2.840.10008.5.1.4.31SCPBasic Study Content Notification1.2.840.10008.1.9SCPVerification1.2.840.10008.1.1SCP

Table 3-1

3.2.1 Association Establishment Policies

3.2.1.1 General

MCSRV accepts associations for the purposes of Modality Worklist Management - query and the Study Content Notification - store. MCSRV accepts association requests from a remote DICOM AE only when it is registered in the configuration of MCSRV (including AE Title (mandatory), optional TCP Port Number and Network Address) but MCSRV does not initiate any association to a remote DICOM application entity.

The maximal PDU size, which MCSRV supports, is configurable while the default value is 16 KB.

In general, MCSRV obeys the association establishment policies of MedoraCOM.

3.2.1.2 Number of Associations

MCSRV for UNIX® can accept and process multiple associations simultaneously. The maximum number of simultaneous associations is configurable. MedoraCOM Server will create a new process

for each connection request it receives. MCSRV for Windows® does not support simultaneous association handling.

3.2.1.3 Asynchronous Nature

MCSRV will not perform asynchronous operations window negotiation.

3.2.1.4 Implementation Identifying Information

MCSRV will provide a single Implementation Class UID of

"1.2.840.113619.6.95.31.0.3.4.1"

and an implementation version name of

"MDRCOM41"

3.2.2 Association Acceptance Policy

MCSRV accepts associations for the purposes of retrieving worklist information, saving study, series and image information. MCSRV accepts an association request only from remote DICOM application entities, which are known in the configuration of MedoraCOM.

For MCSRV running on UNIX® the limitations on processing multiple associations simultaneously are adjustable.

3.2.2.1 Real-World Activities for Basic Modality Worklist

3.2.2.1.1 Associated Real-World Activities

MCSRV supports a client to query the modality worklist database of the Centricity RISi. The client is usually an imaging modality or a system, which is delegated by imaging modalities. Each worklist item (organised as a Scheduled Procedure Step defined in the DICOM Standard) represents a scheduled imaging examination for a particular patient. To achieve a minimum of user interaction for assignments of PACS study objects to RIS study objects within a complete RIS-PACS workflow, it is recommended that all returned key attributes will be encoded in the generated images. Currently MCSRV does not support more than one scheduled procedure step per requested procedure.

3.2.2.1.2 Presentation Context Table

For Basic Modality Worklist MCSRV will accept the presentation contexts shown in the following table.

Table 3-2 Acceptable Presentation Contexts

	Presentation Context Table						
Abstr	act Syntax	Transfer	r Syntax	Role	Extended		
Name	UID	Name	UID		Negotiation		
Modality Worklist	1.2.840.10008.5.1.4.31	DICOM Implicit VR	1.2.840.10008.1.2	SCP	None		
Information Model		Little Endian					
– FIND		DICOM Explicit VR	1.2.840.10008.1.2.1				
		Little Endian					
		DICOM Explicit VR	1.2.840.10008.1.2.2				
		Big Endian					

3.2.2.1.2.1 SOP Specific Conformance to the Modality Worklist Management SOP Class

MCSRV supports the attributes listed in the following tables for matching and returning, respectively. MCSRV does not support the attribute Specific Character Set (0008,0005) as matching key. The return value for this attribute is always ISO IR 100.

The Centricity RISi Modality Worklist Server supports matching on the Matching Key Attributes listed in the following table.

Table 3-3 Supported Matching Key Attributes

Description / Module	Tag	Matching Key Type	Supported by Win- dows NT Edition	Supported by Unix Edition
Scheduled Procedure Step			\boxtimes	\boxtimes
Scheduled Procedure Step Sequence	(0040,0100)	R	\boxtimes	\boxtimes
>Scheduled Station AE Title	(0040,0001)	R		\boxtimes
>Scheduled Procedure Step Start Date	(0040,0002)	R	\boxtimes	\boxtimes
>Scheduled Procedure Step Start Time	(0040,0003)	R	\boxtimes	\boxtimes
>Modality	(0008,0060)	R	\boxtimes	\boxtimes
>Scheduled Station Name	(0040,0010)	О	\boxtimes	\boxtimes
>Scheduled Procedure Step Location	(0040,0011)	О	\boxtimes	\boxtimes
>Scheduled Performing Physician's Name	(0040,0006)	R	\boxtimes	\boxtimes
Patient Identification			\boxtimes	\boxtimes
Patient's Name	(0010,0010)	R	\boxtimes	\boxtimes
Patient ID	(0010,0020)	R	\boxtimes	\boxtimes
Imaging Service Request				
Accession Number	(0008,0050)	О	\boxtimes	\boxtimes
Patient Demographic				
Patients Birth Date	(0010,0030)	О	\boxtimes	\boxtimes
Patient Sex	(0010,0040)	О	\boxtimes	\boxtimes

The Centricity RISi Modality Worklist Server supports the Return Key Attributes listed in the following table.

Table 3-4 Supported Return Key Attributes

Description / Module	Tag	Return Key Type	Supported by Win- dows NT Edition	Supported by Unix Edition
SOP Common			\boxtimes	\boxtimes
Specific Character Set	(0008,0005)	1C		\boxtimes
Scheduled Procedure Step			\boxtimes	\boxtimes
Scheduled Procedure Step Sequence	(0040,0100)	1	\boxtimes	\boxtimes
>Scheduled Station AE Title	(0040,0001)	1		\boxtimes

Description / Module	Tag	Return Key Type	Supported by Win- dows NT Edition	Supported by Unix Edition
>Scheduled Procedure Step Start Date	(0040,0002)	1		
>Scheduled Procedure Step Start Time	(0040,0003)	1		\boxtimes
>Modality	(0008,0060)	1		\boxtimes
>Scheduled Performing Physician's Name	(0040,0006)	2		\boxtimes
>Scheduled Procedure Step Description	(0040,0007)	1C		\boxtimes
>Scheduled Action Item Code Sequence	(0040,0008)	1C		
>>Code Value	(0008,0100)	1C	\boxtimes	
>>Coding Scheme Designator	(0008,0102)	1C		
>>Code Meaning	(0008,0104)	3		
>Scheduled Station Name	(0040,0010)	2	\boxtimes	\boxtimes
>Scheduled Procedure Step Location	(0040,0011)	2	\boxtimes	\boxtimes
>Pre-Medication	(0040,0012)	2C	\boxtimes	\boxtimes
>Scheduled Procedure Step ID	(0040,0009)	1	\boxtimes	\boxtimes
>Requested Contrast Agent	(0032,1070)	2C	\boxtimes	\boxtimes
>Comments on the Scheduled Procedure Step	(0040,0400)	3		
Referenced Study Sequence	(0008,1110)	2	\boxtimes	\boxtimes
>Referenced SOP Class UID	(0008,1150)	1C	\boxtimes	\boxtimes
>Referenced SOP Instance UID	(0008,1155)	1C	\boxtimes	\boxtimes
Requested Procedure			\boxtimes	\boxtimes
Requested Procedure ID	(0040,1001)	1	\boxtimes	\boxtimes
Requested Procedure Code Sequence	(0032,1064)	1C		
>Code Value	(0008,0100)	1C	\boxtimes	
>Coding Scheme Designator	(0008,0102)	1C	\boxtimes	
>Code Meaning	(0008,0104)	3	\boxtimes	
Requested Procedure Description	(0032,1060)	1C	\boxtimes	\boxtimes
Study Instance UID	(0020,000D)	1		\boxtimes
Requested Procedure Priority	(0040,1003)	2	\boxtimes	\boxtimes
Patient Transport Arrangements	(0040,1004)	2	\boxtimes	\boxtimes
Imaging Service Request			\boxtimes	\boxtimes
Accession Number	(0008,0050)	2	\boxtimes	\boxtimes
Requesting Physician	(0032,1032)	2	\boxtimes	\boxtimes
Referring Physician's Name	(0008,0090)	2	\boxtimes	\boxtimes
Placer Order Number / Imaging Service	(0040,2016)	3	\boxtimes	

Description / Module	Tag	Return Key Type	Supported by Win- dows NT Edition	Supported by Unix Edition
Request				
Referring Physician's Name	(0008,0090)	2		\boxtimes
Visit Identification				
Admission ID	(0038,0010)	2	\boxtimes	\boxtimes
Visit Status			\boxtimes	
Current Patient Location	(0038,0300)	2	\boxtimes	\boxtimes
Visit Relationship			\boxtimes	\boxtimes
Referenced Patient Sequence	(0008,1120)	2	\boxtimes	\boxtimes
>Referenced SOP Class UID	(0008,1150)	1C	\boxtimes	\boxtimes
>Referenced SOP Instance UID	(0008,1155)	1C	\boxtimes	\boxtimes
Patient Identification			\boxtimes	\boxtimes
Patient's Name	(0010,0010)	1	\boxtimes	\boxtimes
Patient ID	(0010,0020)	1	\boxtimes	\boxtimes
Patient Demographic				\boxtimes
Patients Birth Date	(0010,0030)	2	\boxtimes	\boxtimes
Patient's Sex	(0010,0040)	2	\boxtimes	\boxtimes
Patient's Weight	(0010,1030)	2		\boxtimes
Confidentiality constraint on patient data	(0040,3001)	2	\boxtimes	\boxtimes
Patient Medical			\boxtimes	\boxtimes
Patient State	(0038,0500)	2	\boxtimes	\boxtimes
Pregnancy Status	(0010,21C0)	2	\boxtimes	\boxtimes
Medical Alerts	(0010,2000)	2	\boxtimes	\boxtimes
Contrast Allergies	(0010,2110)	2	\boxtimes	\boxtimes
Special Needs	(0038,0050)	2	\boxtimes	\boxtimes

3.2.2.2 Real-World Activities for Basic Study Content Notification

3.2.2.2.1 Associated Real-World Activities

The associated Real-World Activity is to notify the RIS on the content of an imaging study.

3.2.2.2.2 Presentation Context Table

For Basic Study Content Notification MCSRV will accept any of the presentation contexts shown in the following table.

	Presentation Context Table						
Abst	Abstract Syntax Transfer Syntax R			Role	Extended		
Name	UID	Name	UID		Negotiation		
Basic Study Content Notification SOP Classes	1.2.840.10008.1.9	DICOM Implicit VR Little Endian DICOM Explicit VR Little Endian DICOM Explicit VR Big Endian	1.2.840.10008.1.2.1	SCP	None		

Table 3-5 Acceptable Presentation Contexts

3.2.2.2.2.1 SOP Specific Conformance to the Study Content Notification SOP Class

MCSRV provides the Standard Conformance to the DICOM Study Content Notification Service Class.

In the event of a successful C-STORE operation, MCSRV saves all UIDs identifying the notified imaging study in the RIS and uses the Study Instance UID and the patient information for trying to build a link between the study and a study object in the RIS. The RIS may use these UIDs to move the images at a later time.

In order to facilitate to link the notified imaging study appropriately to a study object in the RIS, this implementation of MCSRV prefers that the remote DICOM application should submit a Basic Study Content Notification IOD instance with some extension, which is listed in the next chapter. In general, MCSCNP can handle any additional attributes included in the SOP instance. Those attributes not listed in Table 3-7 Additional Attributes in the Basic Study Content Notification IOD Supported by MCSRV will be simply ignored.

The SCP behaviour as a result of receiving the Study Content Notification information consists of storing study, series and image identification data in the RIS database to provide the ability studies, series and/or images to be retrieved by the RIS. Therefore the SCP support the 2C attribute Retrieve AE title (0008,0054).

MCSRV returns one of the following status codes to indicate an unsuccessful the C-STORE:

Table 3-6 Reponse Codes

Response Code	Status	Further Meaning	
0000	Success	Complete Study Content exists on RIS	
A700	Out of Resources	Indicates that there was not enough disk space to store the information included in the SOP instance. Recovery from this condition is left to the administrator of MedoraCOM.	
A800	SOP Class Not Supported	Indicates that the SOP Class of the instance dataset in the C-STORE operation did not match the Abstract Syntax negotiated for the Presentation Context. This indicates a problem with the SCU of the Service Class.	
A900	Data Set does not match SOP Class	Indicates that the Data Set does not encode an instance of the SOP Class specified. This indicates a problem with SCU of the Service Class.	
C000	Cannot understand	Indicates that the Data Set cannot be parsed into ele-	

	ments by MCSCN SCU.	N. This indicates a problem with the
--	---------------------	--------------------------------------

3.2.2.2.2.2 Extension of the Basic Study Content Notification IOD

MCSRV supports the following additional data attributes in a DICOM Standard Extended Basic Study Content Notification IOD instances:

Table 3-7 Additional Attributes in the Basic Study Content Notification IOD Supported by MCSRV

Description / Module	Tag	Supported by Win- dows NT Edition	Supported by Unix Edition
Study Level			
Accession Number	(0008,0050)		\boxtimes
Study Date	(0008,0020)		\boxtimes
Study Time	(0008,0030)	\boxtimes	\boxtimes
Study Description	(0008,1030)	\boxtimes	\boxtimes
Series Level			
Modality	(0008,0060)	\boxtimes	\boxtimes
Series Date	(0008,0021)	\boxtimes	\boxtimes
Series Time	(0008,0031)	\boxtimes	\boxtimes
Series Description	(0008,103E)	\boxtimes	\boxtimes

MCSRV will make use of these additional data attributes to facilitate the link between the notified imaging study and a study object in the RIS.

3.2.2.3 Real-World Activities for Verification

3.2.2.3.1 Associated Real-World Activities

MCSRV allows another DICOM application to verify whether a DICOM association can be established between MCSRV and the application.

3.2.2.3.2 Presentation Context Table

For Verification MCSRV will accept the presentation contexts shown in the following table.

Table 3-8 Acceptable Presentation Contexts

Presentation Context Table					
Abstr	Abstract Syntax Transfer Syntax Role Extended				
Name	Name UID Name UID				Negotiation

Verification	1.2.840.10008.1.1	DICOM Implicit VR	1.2.840.10008.1.2	SCP	None
		Little Endian			
		DICOM Explicit VR	1.2.840.10008.1.2.1		
		Little Endian			
		DICOM Explicit VR	1.2.840.10008.1.2.2		
		Big Endian			

3.2.2.3.2.1 SOP Specific Conformance to the Verification SOP Class

MCSRV provides standard conformance.

3.2.2.3.3 Presentation Context Acceptance Criterion

MCSRV will always accept a Presentation Context for the Modality Worklist SOP Class, the Study Content Notification SOP Class and the Verification SOP Class with the DICOM Default Transfer Syntax.

MCSRV will accept any number of presentation contexts specified in Table 3-2, Table 3-5 and Table 3-8. MCSRV will examine proposed Presentation contexts in the order proposed. For the presentation contexts of the same abstract syntax but different transfer syntaxes, only one of these presentation contexts will be accepted with the most preferred transfer syntax chosen by MCSRV. The policy of making this choice is described in the next section.

3.2.2.3.4 Transfer Syntax Selection Policy

MCSRV selects the transfer syntax to accept for the worklist query, receiving study information or retrieving a diagnostic report with the following general rules: First of all, it prefers a transfer syntax, which provides the explicit VR representation. After the VR choice has been made, MCSRV tries to select the transfer syntax using following preference in descending order:

- 1. Explicit VR Little Endian
- 2. Explicit VR Big Endian
- 3. Implicit VR Little Endian

Different Transfer Syntaxes will not be selected.

4 MEDORACOM IMAGE QUERY/RETRIEVE SERVICES

4.1 IMPLEMENTATION MODEL

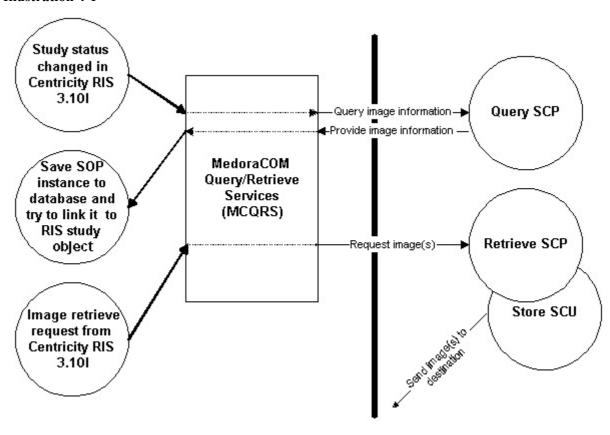
The Centricity RISi application provides a user interface for defining pre-fetching and auto-routing rules and initiating image retrieval on demand. The user-defined rules are stored in several tables of the RIS database. The detailed specification is already available within the Centricity RISi user manual. Therefore only main issues shall be discussed within this document. Using the study, series and image information received either by the study content notification or by a query using C-FIND the RIS is able to control the image workflow by supporting mechanisms to automatically auto-route and pre-fetch of images as well as transfer images on demand. Therefore the DIMSE service C-FIND is used to gain the study, series and image information and the C-MOVE is used to request sending the images to any DICOM node known by the RIS.

4.1.1 Application Data Flow Diagram

MedoraCOM Query/Retrieve Services (MCQRS) are WIN 32 processes that are controlled by RIS-PACS Communication Manager service able to run on a Microsoft Windows[®].

MCQRS initiates an association to a remote DICOM Application Entity (PACS or other IS). If the association is accepted by the remote AE, MCQRS sends either image query request or an image retrieve request based on one of the supported DICOM Retrieve Information Model (see later) by specifying the move destination.

Illustration 4-1



4.1.2 Functional Definition of AE

MedoraCOM Query/Retrieve Services may be automatically started when the machine is booted or it may be started when the Centricity RISi server processes are launched. Upon a service request coming from the Centricity RISi System, MCQRS is triggered to perform the DIMSE service operation.

Having been triggered, MCQRS initiates an association to the remote DICOM AE (PACS or other IS) which parameters are defined during the installation of MedoraCOM. If there are more than one remote DICOM AEs to which the Centricity RISi System wants to communicate through MedoraCOM, a concrete remote AE shall be specified with the trigger event. If the association is successfully accepted by the remote AE, MCQRS then performs the concrete job specified in the request.

4.1.3 Sequencing of Real-World Activities

MedoraCom can be set up to perform a image query to a remote DICOM AE for getting study, series and image information similar to the DICOM study contents notification. MedoraCom can be configured to initiate a query after the RIS study status has been changed to

- Patient arrived
- Study started
- Study completed
- Report transcribed and
- Report approved.

MCQRS also performs image retrieve requests. In case of unsuccessful completion MedoraCOM will retry the operation certain times or for a certain time depending on the configuration of MedoraCOM.

4.2 APPLICATION ENTITY SPECIFICATION

As stated previously, MCQRS is a component of MedoraCOM and can be configured to operate as one DICOM AE or separate AEs, according to the demand of the user. Usually, all MedoraCOM components run under one AE Title.

All operational parameters (such as AE titles, port numbers) of MCQRS are saved in the configuration data files or the Windows NT registry database of MedoraCOM.

4.2.1 Association Establishment Policies

MCQRS provides Standard Conformance to the following DICOM 3.0 SOP Class as an SCU:

Table 4-1

SOP Class Name	SOP Class UID	Role
Study Root Query / Retrieve Information Model - FIND	1.2.840.10008.5.1.4.1.2.2.1	SCU
Study Root Query / Retrieve Information Model - MOVE	1.2.840.10008. 5.1.4.1.2.2.2	SCU

4.2.1.1 General

MCQRS will attempt to establish an association whenever a request is coming from the Centricity RISi System with all valid parameters, including the AE title, TCP port number, host name and network address. It will only attempt to establish associations if it determines that the request / retrieve parameters are valid with respect to this Conformance Statement.

The maximum PDU size that MCQRS will use is configurable.

4.2.1.2 Number of Associations

MedoraCOM keeps at most four instances of MCQRS running - one for querying a remote AE, one for image auto-routing, one for image pre-fetching and one for image transfer on demand - simultaneously. If a new request comes when such an association is still in process, the new request is queued and will be processed later.

4.2.1.3 Asynchronous Nature

(MCQRS) will not perform asynchronous operations.

4.2.1.4 Implementation Identifying Information

(MCDMS) will provide a single Implementation Class UID of

"1.2.840.113619.6.95.31.0.3.4.1"

and an implementation version name of

"MDRCOM41"

4.2.2 Association Initiation Policy

MedoraCOM Query/Retrieve Services (MCQRS) attempt to initiate a new association each time it is requested by the internal event management of Centricity RISi.

4.2.2.1 Real-World Activities for Query Request (C-FIND)

4.2.2.1.1 Associated Real-World Activities

The associated Real-World Activity is to gain study, series and/or image information from remote using DIMSE-C-FIND applications. If the information is successfully received, MCQRS saves the study information in the Centricity RISi database and tries to build a link between the received study to the corresponding study object in the RIS.

4.2.2.1.2 Proposed Presentation Contexts

MCQRS-FIND will propose the Presentation Contexts shown in Table 4-2 Proposed Presentation Context of MCQRS for a C-FIND.

Table 4-2 Proposed Presentation Context of MCQRS for a C-FIND

Presentation Context Table					
Abstract	Abstract Syntax Transfer Syntax		yntax	Role	Extended
Name	UID	Name List	UID List		Negotiation

Study Root	1.2.840.10008.	DICOM Explicit VR	1.2.840.10008.1.2.1	SCU	None
Query / Re-	5.1.4.1.2.2.1	Little Endian			
trieve Informa-		DICOM Explicit VR Big	1.2.840.10008.1.2.2		
tion Model -		Endian			
FIND		DICOM Implicit VR	1.2.840.10008.1.2		
		Little Endian			

4.2.2.1.2.1 SOP Specific Conformance

MCQRS provides standard conformance to the DICOM Query / Retrieve Service Class.

MCQRS does not provide extended negotiation and does not use relational retrieve. It uses only hierarchical query/retrieve on study, series or image levels.

Table 4-3 Keys Used by a Query Issued by MCQRS

Key	Tag	Level	Matching Key	Return Key	Supported by Win- dows NT Edition	Supported by Unix Edition	Type of Matching
Study Instance UID	(0020,000D)	STUDY SERIES	V	'			Single Value
Study ID	(0020,0010)	STUDY	~	~	\boxtimes		Single Value
Study Date	(0008,0020)	STUDY		V	\boxtimes		Universal
Accession Number	(0008,0050)	STUDY	~	~	\boxtimes		Single Value
Series Instance UID	(0020,000E)	SERIES IMAGE	V	'	\boxtimes		Single Value
Series Number	(0020,0011)	SERIES		V	\boxtimes		Universal
Modality	(0008,0060)	SERIES		V	\boxtimes		Universal
Instance Number	(0020,0013)	IMAGE		~	\boxtimes		Universal
Overlay Number	(0020,0022)	IMAGE		~	\boxtimes		Universal
Curve Number	(0020,0024)	IMAGE		V	\boxtimes		Universal
Lookup Table Number	(0020,0026)	IMAGE		~	\boxtimes		Universal
SOP Instance UID	(0008,0018)	IMAGE		~	\boxtimes		Universal

4.2.2.2 Real-World Activities for Image Retrieve Request

4.2.2.2.1 Associated Real-World Activities

The associated Real-World Activity is the attempt to perform the service operation DIMSE-C-MOVE issued by MedoraCOM. If MCQRS successfully establishes an association to a remote AE, it will request it to move images to the specified destination.

MedoraCOM will be informed about the move results.

4.2.2.2.2 Proposed Presentation Contexts

MCQRS-MOVE will propose the Presentation Contexts shown in Table 4-4 Proposed Presentation Context of MCQRS for a C-MOVE.

Table 4-4 Proposed Presentation Context of MCQRS for a C-MOVE

	Presentation Context Table					
Abstract	Syntax	Transfer Sy	yntax	Role	Extended	
Name	UID	Name List UID List			Negotiation	
Study Root	1.2.840.10008.	DICOM Explicit VR	1.2.840.10008.1.2.1	SCU	None	
Query / Re-	5.1.4.1.2.2.1	Little Endian				
trieve Informa-		DICOM Explicit VR Big	1.2.840.10008.1.2.2			
tion Model -		Endian				
FIND		DICOM Implicit VR	1.2.840.10008.1.2			
		Little Endian				

4.2.2.2.2.1 SOP Specific Conformance

MCQRS provides standard conformance to the DICOM Query / Retrieve Service Class.

MCQRS does not provide extended negotiation and does not use relational retrieve. It uses only hierarchical query/retrieve on study, series or image levels.

5 MEDORACOM IMAGE STORAGE FOR KEY IMAGES

MedoraCOM implemented an application MCKIS for receiving so called key images or significant images to set the key image status in the image table of Centricity RISi as well as to convert them into bitmaps to be displayed as thumbnails in the RIS application. The DICOM image itself is not stored in the RIS. The MedoraCOM Key Image Store SCP is only available on Windows®.

5.1 IMPLEMENTATION MODEL

MedoraCOM implemented an application MCKIS for receiving so called key images or significant images to set the key image status in the image table of Centricity RISi as well as to convert them into bitmaps to be displayed as thumbnails in the RIS application. The DICOM image itself is not stored in the RIS

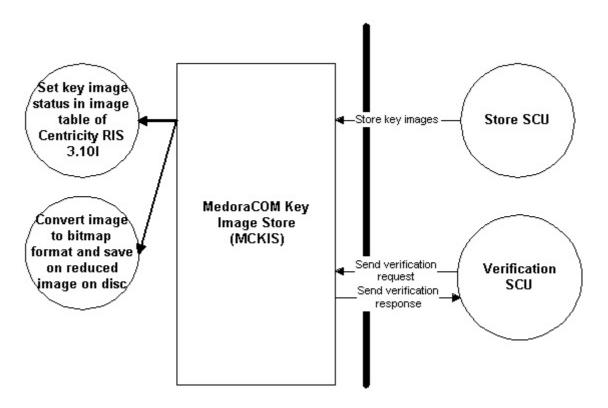
5.1.1 Application Data Flow Diagram

MCKIS is a WIN 32 process controlled by the RIS-PACS Communication Manager service able to run on any Microsoft Windows[®].

MedoraCOM Key Image Store may be automatically started when the machine is booted or it may be started when the Centricity RISi server processes are launched.

A remote DICOM Application Entity initiates an association for DICOM Storage Service Class to MedoraCOM Key Image Store. When MCKIS accepts the association, the remote AE transmits the DICOM Image Information Objects to MCKIS. MCKIS sets the key image status in the RIS database and saves the bitmap images as described above.

Illustration 5-1



5.1.2 Functional Definitions

After being started, MCKIS is always waiting for an association request from a remote DICOM Application Entity. MCKIS will accept an association with the supported SOP classes for all remote DICOM applications.

5.1.3 Sequencing of Real-World Activities

After receiving images from a remote application, MCKIS sets the key image status and stores the reduced and converted images in a specified folder on the hard disk. MCKIS neither defines, nor requires any consequence event of the remote DICOM Application Entity after it receives the images over an association originated by MCKIS. Details about the usage and further handling of key images are beyond the scope of this document.

5.2 APPLICATION ENTITY SPECIFICATIONS

MCKIS provides the Standard Conformance to the following DICOM V3.0 SOP Classes as an SCP:

Table 5-1

SOP Class Name	SOP Class UID	Role
Computed Radiography Image Information Object Storage	1.2.840.10008.5.1.4.1.1.1	SCP
CT Image Information Object	1.2.840.10008.5.1.4.1.1.2	SCP

SOP Class Name	SOP Class UID	Role
Storage		
MR Image Information Object Storage	1.2.840.10008.5.1.4.1.1.4	SCP
Nuclear Medicine Image Information Object Storage	1.2.840.10008.5.1.4.1.1.20	SCP
Retired Nuclear Medicine Image Information Object Storage	1.2.840.10008.5.1.4.1.1.5	SCP
Ultrasound Image Information Object Storage	1.2.840.10008.5.1.4.1.1.6.1	SCP
Retired Ultrasound Image Information Object Storage	1.2.840.10008.5.1.4.1.1.6	SCP
Ultrasound Multiple Frame Image Information Object Storage	1.2.840.10008.5.1.4.1.1.3.1	SCP
Retired Multiple Frame Ultrasound Image Information Object Storage	1.2.840.10008.5.1.4.1.1.3	SCP
Secondary Capture Image Information Object Storage	1.2.840.10008.5.1.4.1.1.7	SCP
X-Ray Angiographic Image Information Object Storage	1.2.840.10008.5.1.4.1.1.12.1	SCP
X-Ray Fluoroscopy Image Information Object Storage	1.2.840.10008.5.1.4.1.1.12.2	SCP
Verification	1.2.840.10008.1.1	SCP

5.2.1 Association Establishment Policies

5.2.1.1 General

MCKIS accepts associations for the purposes of image storage. MCKIS accepts association requests from a remote DICOM AE but MCKIS does not initiate any association to a remote DICOM application entity.

The maximal PDU size which MCKIS supports is configurable while the default value is 16 KB.

In general, MCKIS obeys the association establishment policies of MedoraCOM.

5.2.1.2 Number of Associations

MCKIS can accept and process multiple associations simultaneously. Maximally there can be five associations running concurrently. MCKIS will create a new thread for each connection request it receives. There can be a maximum of five.

5.2.1.3 Asynchronous Nature

MCKIS will not perform asynchronous operations window negotiation.

5.2.1.4 Implementation Identifying Information

MCKIS will provide a single Implementation Class UID of

"1.2.840.113619.6.95.31.0.3.4.1"

and an implementation version name of

"MDRCOM41"

5.2.2 Association Acceptance Policy

MCKIS accepts associations for the purpose of Image Storage. MCKIS accepts an association request from all remote DICOM Application Entity without checking if it is listed in its configuration database. When MCKIS accepts an association, it will receive any number of images transmitted on that association.

5.2.2.1 Real-World Activities Key Image Storage

5.2.2.1.1 Associated Real-World Activities

The associated Real-World Activity of MCKIS is to receive one or several so called key images or significant images. Details about the usage and further handling of key images are beyond the scope of this document.

5.2.2.1.2 Presentation Context Table

MCKIS will accept the Presentation Contexts shown in the following table, depending on which SOP Instances should be received.

Table 5-2 Supported Presentation Contexts for the Centricity RISi Key Image Store

	Pres	entation Context Table			
Abstr	act Syntax	Transfer Syntax		Role	Extended
Name	UID	Name	UID		Negotiation
Computed Radiog- raphy Image Infor- mation Object Stor- age	1.2.840.10008.5.1.4.1.1.	DICOM Implicit VR Little Endian DICOM Implicit VR Little Endian DICOM Explicit VR Big Endian	1.2.840.10008.1.2.1	SCP	None
CT Image Information Object Storage	1.2.840.10008.5.1.4.1.1.	DICOM Implicit VR Little Endian DICOM Implicit VR Little Endian DICOM Explicit VR Big Endian	1.2.840.10008.1.2.1	SCP	None
MR Image Information Object Storage	1.2.840.10008.5.1.4.1.1.	DICOM Implicit VR Little Endian DICOM Implicit VR Little Endian DICOM Explicit VR Big Endian	1.2.840.10008.1.2.1	SCP	None

A hats		sentation Context Table	r Syntax	Role	Extended
Name	ract Syntax UID	Name	UID	Kole	
		DICOM Implicit VR		SCP	Negotiation None
Nuclear Medicine	1.2.840.10008.5.1.4.1.1.	Little Endian	1.2.040.10000.1.2	SCI	None
Image Information	20	DICOM Implicit VR	1.2.840.10008.1.2.1		
Object Storage		Little Endian	1.2.0 10.10000.1.2.1		
		DICOM Explicit VR	1.2.840.10008.1.2.2		
		Big Endian			
Retired Nuclear	1.2.840.10008.5.1.4.1.1.	DICOM Implicit VR	1.2.840.10008.1.2	SCP	None
Medicine Image	5	Little Endian			
Information Object		DICOM Implicit VR	1.2.840.10008.1.2.1		
Storage		Little Endian			
		DICOM Explicit VR	1.2.840.10008.1.2.2		
		Big Endian			
Ultrasound Image	1.2.840.10008.5.1.4.1.1.	DICOM Implicit VR	1.2.840.10008.1.2	SCP	None
Information Object	6.	Little Endian			
Storage		DICOM Implicit VR	1.2.840.10008.1.2.1		
		Little Endian	1 2 0 40 10000 1 2 2		
		DICOM Explicit VR	1.2.840.10008.1.2.2		
		Big Endian	1 2 0 40 10000 1 2	CCD	N
Retired Ultrasound	1.2.840.10008.5.1.4.1.1.	DICOM Implicit VR Little Endian	1.2.840.10008.1.2	SCP	None
Image Information	6	DICOM Implicit VR	1.2.840.10008.1.2.1		
Object Storage		Little Endian	1.2.040.10000.1.2.1		
		DICOM Explicit VR	1.2.840.10008.1.2.2		
		Big Endian	1.2.0 10.10000.1.2.2		
Ultrasound Multi-	1.2.840.10008.5.1.4.1.1.	DICOM Implicit VR	1.2.840.10008.1.2	SCP	None
ple Frame Image	3.	Little Endian			
Information Object	J.	DICOM Implicit VR	1.2.840.10008.1.2.1		
Storage		Little Endian			
200146		DICOM Explicit VR	1.2.840.10008.1.2.2		
		Big Endian			
Retired Multiple	1.2.840.10008.5.1.4.1.1.	DICOM Implicit VR	1.2.840.10008.1.2	SCP	None
Frame Ultrasound	3	Little Endian			
Image Information		DICOM Implicit VR	1.2.840.10008.1.2.1		
Object Storage		Little Endian	1 2 0 40 10000 1 2 2		
		DICOM Explicit VR	1.2.840.10008.1.2.2		
		Big Endian DICOM Implicit VR	1.2.840.10008.1.2	SCP	None
Secondary Capture	1.2.840.10008.5.1.4.1.1.	Little Endian	1.2.840.10008.1.2	SCP	None
Image Information	7	DICOM Implicit VR	1.2.840.10008.1.2.1		
Object Storage		Little Endian	1.2.040.10000.1.2.1		
		DICOM Explicit VR	1.2.840.10008.1.2.2		
		Big Endian			
X-Ray An-	1.2.840.10008.5.1.4.1.1.	DICOM Implicit VR	1.2.840.10008.1.2	SCP	None
giographic Image	12.1	Little Endian			
Information Object	12.1	DICOM Implicit VR	1.2.840.10008.1.2.1		
Storage		Little Endian			
		DICOM Explicit VR	1.2.840.10008.1.2.2		
		Big Endian			

	Presentation Context Table				
Abstract Syntax		Transfe	r Syntax	Role	Extended
Name	UID	Name	UID		Negotiation
X-Ray Fluoroscopy Image Information Object Storage	1.2.840.10008.5.1.4.1.1. 12.2	DICOM Implicit VR Little Endian DICOM Implicit VR Little Endian DICOM Explicit VR Big Endian	1.2.840.10008.1.2.1	SCP	None
X-Ray Angiographic Biplane Image Information Object Storage	1.2.840.10008.5.1.4.1.1. 12.3	DICOM Implicit VR Little Endian DICOM Implicit VR Little Endian DICOM Explicit VR Big Endian	1.2.840.10008.1.2.1	SCP	None

5.2.2.1.2.1 SOP Specific Conformance

MCKIS conforms to the SOPs' of the Storage Service Class at Level 0 (Local). All attributes are discarded, only a reduced pixel image is saved. In the event of a successful C-STORE operation, the key image status is set and the converted and reduced images are saved. A successful C-STORE response ensures that MCKIS has handled a valid DICOM Composite Information Object.

MCKIS returns one of the following status codes, when the C-STORE was unsuccessful:

Response Code	Status	Further Meaning
A700	Out of Resources	Indicates that there was not enough disk space to store the image. Recovery from this condition is left to the user of MedoraCOM.
A800	SOP Class Not Supported	Indicates that the SOP Class of the image in the C-STORE operation did not match the Abstract Syntax negotiated for the Presentation Context. This indicates a problem with the SCU of the Service Class.
A900	Data Set does not match SOP Class	Indicates that the Data Set does not encode an instance of the SOP Class specified. This indicates a problem with SCU of the Service Class.
C000	Cannot understand	Indicates that the Data Set cannot be parsed into elements by MCKIS. This indicates a problem with the SCU.

MCKIS supports minimum image data set that only includes Type 1 data attributes filled with valid values. MedoraCOM Key Image Store supports an image matrix of any size and any depth.

MCKIS supports palette coded colour images.

MCKIS supports RGB and YBR FULL coded colour images.

MCKIS supports the overlays embedded in the image pixel matrix.

MCKIS does not support YBR_FULL_442 or YBR_PARTIAL_422 or other format coded colour images.

MCKIS supports neither stand-alone overlays nor any curves.

5.2.2.2 Real-World Activities for Verification

5.2.2.2.1 Associated Real-World Activities

MCKIS allows another DICOM application to verify whether a DICOM association can be established between MCKIS and the application.

5.2.2.2.2 Presentation Context Table

For Verification MCKIS will accept the presentation contexts shown in the following table.

Table 5-3 Acceptable Presentation Contexts

Presentation Context Table						
Abstract Syntax		Transfer Syntax		Role	Extended	
Name	UID	Name	UID		Negotiation	
Verification	1.2.840.10008.1.1	DICOM Implicit VR	1.2.840.10008.1.2	SCP	None	
		Little Endian				
		DICOM Explicit VR	1.2.840.10008.1.2.1			
		Little Endian				
		DICOM Explicit VR	1.2.840.10008.1.2.2			
		Big Endian				

5.2.2.2.2.1 SOP Specific Conformance to the Verification SOP Class

MCKIS provides standard conformance.

5.2.2.2.3 Presentation Context Acceptance Criterion

MCKIS will accept any number of Presentation Contexts specified in Table 5-2 Supported Presentation Contexts for the Centricity RISi Key Image Store. MCKIS will examine proposed Presentation Contexts in the order in which they are proposed. For the Presentation Contexts of the same Abstract Syntax but different Transfer Syntaxes, only one of these Presentation Contexts will be accepted with the most preferred Transfer Syntax chosen by MCKIS. The policy of making this choice is described in the next section. MCKIS can accept more than one Abstract Syntax in one association.

In the case that a MedoraCOM runs out of resources, MCKIS will reject the association request.

5.2.2.2.4 Transfer Syntax Selection Policies

MCKIS selects the transfer syntax to accept for the image transmission with the following general rules: First of all, it prefers a transfer syntax, which provides the explicit VR representation. After the VR choice has been made, MCKIS tries to select the transfer syntax of the same byte-coding scheme of multiple byte data element as the one used on the platform it is running on.

As MCKIS runs on the Microsoft Windows® platforms, the concrete selection order of MCKIS is listed as follows:

Little Endian Transfer Syntax with Explicit VR

Big Endian Transfer Syntax with Explicit VR

Little Endian Transfer Syntax with Implicit VR

6 MEDORACOM PPS MANAGER

This chapter gives the technical specification of the MedoraCOM PPS Manager (MCPPS) - a part of the DICOM communication interface of GE's Radiology Information System Centricity RISi.

MCPPS implements a PPS Manager as defined in the IHE Year 2 Technical Framework. It consists of two processes one provides a DICOM Modality Performed Procedure Step SCP listening on a TCP port waiting for DICOM associations requested by SCUs. If configured this process tries to act also as an SCU in order to forward the received messages to a third system. The second process provides a DICOM Modality Performed Procedure Step SCU in order to send PPS messages to a third system in case the first attempt which is carried out by the PPS Manager process directly after reception has failed.

Usually MCPPS supports a single application entity titles (AET) but MCPPS SCP and MCPPS SCU may also be configured to support two different application entity titles.

6.1 IMPLEMENTATION MODEL

The component MCPPS has been implemented to act as a Service Class Provider (SCP) and a Service Class User of the DICOM MPPS Service Class. The MedoraCOM PPS Manager is only available on Windows®.

The MedoraCOM PPS Manager supports one AE Title. The AE Title can be the same AE Title that other components of MedoraCOM support, or another specialised AE Title.

6.1.1 Application Data Flow Diagram

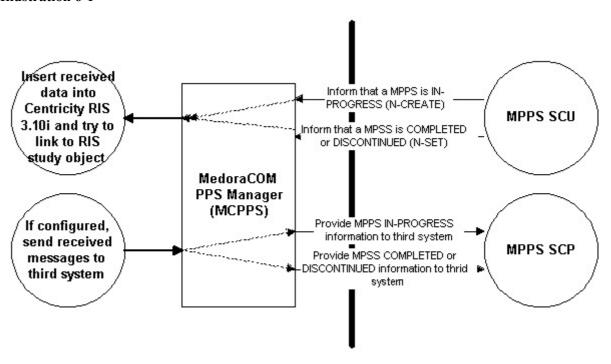
MCPPS consists of two WIN 32 processes controlled by the RIS-PACS Communication Manager service, which are able to run on any Microsoft Windows[®].

MedoraCOM PPS Manager may be automatically started when the machine is booted or it may be started when the Centricity RISi server processes are launched what means that no user login is required.

A remote DICOM Application Entity initiates an association for a DICOM Modality Performed Procedure Step Service Class.

When MCPPS accepts the association, the remote AE transmits the MPPS message to MCPPS. If configured MCPPS is acting as DICOM Modality Performed Procedure Step SCU sending the PPS messages to a third system. The received data is stored in the RIS database and if possible automatically assigned to a patient/procedure in Centricity RISi.

Illustration 6-1



6.1.2 Functional Definition of AE

After being started, MCPPS is always waiting for an association request from a remote DICOM application entity. MCPPS will accept an association with the supported SOP class only for those remote DICOM applications, which are specified in the configuration of MedoraCOM. This means that not all remote DICOM application entities are permitted to transmit PPS messages to MedoraCOM.

6.1.3 Sequencing of Real-World Activities

Normally the medical modality (MPPS SCU) indicates

- the beginning of the PPS by sending a N-CREATE message to the MPPS SCP
- and the end of the PPS by sending a N-SET message with the status "DISCONTINUED" or "COMPLETED"

If MCPPS receives a valid Modality Performed Procedure Step SOP instance the information is stored into a structure of several database tables directly depicting the structure of the DICOM Modality Performed Procedure Step SOP Class and - if configured - forwarded to a third device. If possible the received MPPS SOP instance is assigned to a previously scheduled procedure step in the database of Centricity RISi.

6.2 APPLICATION ENTITY SPECIFICATION

MCPPS is one functional component of MedoraCOM and supports the DICOM Modality Performed Procedure Step Service Class.

All operational parameters (such as AE titles, port numbers) can be accessed and changed by using the MedoraCOM Monitor application on a Windows® based system.

6.2.1 Association Establishment Policies

MCPPS provides Standard Conformance to the following DICOM 3.0 SOP Class as an SCP and SCU:

Table 6-1

SOP Class Name	SOP Class UID	Role
Modality Performed Procedure Step	1.2.840.10008.3.1.2.3.3	SCP
Modality Performed Procedure Step	1.2.840.10008.3.1.2.3.3	SCU

6.2.1.1 General

MCPPS accepts associations for the purposes of Modality Performed Procedure Step SOP Class. MCPPS accepts association requests from a remote DICOM AE only when it is registered in the configuration of MCPPS (including AE Title (mandatory), optional TCP Port Number and Network Address).

If configured, MCPPS also will attempt to establish an association to the configured peer SCP whenever a valid N-CREATE or N-SET message is received from the PPS Manager SCP.

The maximal PDU size, which MCPPS supports, is configurable while the default value is 16 KB.

In general, MCPPS obeys the association establishment policies of MedoraCOM.

6.2.1.2 Number of Associations

MCPPS can accept and process multiple associations simultaneously. The maximum number of simultaneous associations is configurable. MedoraCOM PPS Manager will create a new process for each connection request it receives.

6.2.1.3 Asynchronous Nature

MCPPS will not perform asynchronous operations window negotiation.

6.2.1.4 Implementation Identifying Information

MCPPS will provide a single Implementation Class UID of

"1.2.840.113619.6.95.31.0.3.4.1"

and an implementation version name of

"MDRCOM41"

6.2.2 Association Acceptance Policy

MCPPS accepts associations for the purposes of receiving modality performed procedure step information. MCPPS accepts an association request only from remote DICOM application entities, which are known in the configuration of MedoraCOM.

6.2.2.1 Real-World Activity MPPS SCP

6.2.2.1.1 Associated Real-World Activity

After an imaging modality has started the performance of a Procedure Step it should inform the IS by sending an N-CREATE service request to MCPPS (SCP). At the end of the Performed Procedure Step the imaging modality shall send a N-SET command with all other mandatory attributes to MCPPS (SCP).

If MCPPS (SCP) receives a valid Modality Performed Procedure Step SOP instance the information is stored into a structure of several database tables directly depicting the structure of the DICOM Modality Performed Procedure Step SOP Class. If possible the received MPPS SOP instance is assigned to a previously scheduled procedure step in the database of Centricity RISi.

6.2.2.1.2 Presentation Context Table

MCPPS (SCP) will accept of the presentation contexts shown in the following table.

Table 6-2 Acceptable Presentation Contexts for MCPPS

	Presentation Context Table								
Abstı	act Syntax	Transfer	r Syntax	Role	Extended				
Name	UID	Name UID			Negotiation				
Modality Per-	1.2.840.10008.3.1.2.3.3	DICOM Implicit VR	1.2.840.10008.1.2	SCP	None				
formed Procedure		Little Endian							
Step SOP Class		DICOM Explicit VR	1.2.840.10008.1.2.1						
		Little Endian							
		DICOM Explicit VR	1.2.840.10008.1.2.2						
		Big Endian							

6.2.2.1.2.1 SOP Specific Conformance

MCPPS provides the Standard Conformance to the DICOM Modality Performed Procedure Step Service Class as an SCP.

Description / Module	Tag	Type N-CREATE SCU/SCP	Type N-SET SCU/SCP	Require ment Type Final State ²	Supported by Windows NT Edi- tion	Supported by Unix Edition
SOP Common Module					\boxtimes	
SOP Class UID	(0008,0016)	3/3	3/3		\boxtimes	
SOP Instance UID	(0008,0018)	3/3	3/3		\boxtimes	
Specific Character Set	(0008,0005)	1C/1C (Required if an extended or replacement character set is used)	Not allowed		\boxtimes	
Instance Creation Date	(0008,0012)	3/3	3/3		\boxtimes	

² The requirement for the final state is that which applies at the time that the Performed Procedure Step Status (0040,0252) is N-SET to a value of COMPLETED or DISCONTINUED, as described in F.7.2.2.2. It is only described if it is different from the SCP requirement for the N-CREATE.

Description / Module	Tag	Type N-CREATE SCU/SCP	Type N-SET SCU/SCP	Require ment Type Final State ²	Supported by Windows NT Edi- tion	Supported by Unix Edition
Instance Creation Time	(0008,0013)	3/3	3/3		\boxtimes	
Instance Creator UID	(0008,0014)	3/3	3/3		\boxtimes	
Performed Procedure Step Relationship Module					\boxtimes	
Patient's Name	(0010,0010)	3/3 ³	Not allowed		\boxtimes	
Patient ID	(0010,0020)	3/3 ³	Not allowed		\boxtimes	
Patient's Birth Date	(0010,0030)	3/3 ³	Not allowed			
Patient's Sex	(0010,0040)	$3/3^{3}$	Not allowed		\boxtimes	
Referenced Patient Sequence	(0008,1120)	3/3 ³	Not allowed		\boxtimes	
>Referenced SOP Class UID	(0008,1150)	1C/1C	Not allowed		\boxtimes	
>Referenced SOP Instance UID	(0008,1155)	1C/1C	Not allowed		\boxtimes	
Scheduled Step Attribute Sequence	(0040,0270)	1/1	Not allowed		\boxtimes	
>Study Instance UID	(0020,000D)	1/1	Not allowed		\boxtimes	
>Referenced Study Sequence	(0008,1110)	3/3 ³	Not allowed		\boxtimes	
>>Referenced SOP Class UID	(0008,1150)	1C/1C	Not allowed		\boxtimes	
>>Referenced SOP Instance UID	(0008,1155)	1C/1C	Not allowed		\boxtimes	
>Accession Number	(0008,0050)	3/3 ³	Not allowed		\boxtimes	
>Placer Order Number/ Imaging Service Request	(0040,2006)	3/3	Not allowed		\boxtimes	
>Filler Order Number/ Imaging Service Request	(0040,2007)	3/3	Not allowed			

The original attribute type defined in the DICOM Standard is 2/2 or 2C/2. The PPS Manager SCP handles these attributes like type 3 attributes in case some tags are missing. **However** the PPS Manager SCU forwards the message as it was received by the SCP, what means that the PPS Manager does not add any information that is missing.

Description / Module	Tag	Type N-CREATE SCU/SCP	Type N-SET SCU/SCP	Require ment Type Final State ²	Supported by Windows NT Edi- tion	Supported by Unix Edition
>Requested Procedure ID	(0040,1001)	3/3 ³	Not allowed		\boxtimes	
>Requested Procedure Description	(0032,1060)	3/3 ³	Not allowed		\boxtimes	
>Placer Order Number/ Procedure	(0040,1006)	3/3	Not allowed		\boxtimes	
>Filler Order Number/ Procedure	(0040,1007)	3/3	Not allowed		\boxtimes	
>Scheduled Procedure Step ID	(0040,0009)	3/3 ³	Not allowed		\boxtimes	
>Scheduled Procedure Step Description	(0040,0007)	3/3 ³	Not allowed		\boxtimes	
>Scheduled Action Item Code Sequence	(0040,0008)	3/3³	Not allowed		\boxtimes	
>>Code Value	(0008,0100)	1C/1C	Not allowed		\boxtimes	
>>Coding Scheme designator	(0008,0102)	1C/1C	Not allowed		\boxtimes	
>>Code Meaning	(0008,0104)	3/3	Not allowed		\boxtimes	
Performed Procedure Step Information						
Performed Procedure Step ID	(0040,0253)	1/1	Not allowed		\boxtimes	
Performed Station AE Title	(0040,0241)	1/1	Not allowed		\boxtimes	
Performed Station Name	(0040,0242)	3/3 ³	Not allowed		\boxtimes	
Performed Location	(0040,0243)	3/3 ³	Not allowed		\boxtimes	
Performed Procedure Step Start Date	(0040,0244)	1/1	Not allowed		\boxtimes	
Performed Procedure Step Start Time	(0040,0245)	1/1	Not allowed		\boxtimes	
Performed Procedure Step Status	(0040,0252)	1/1	3/1		\boxtimes	
Performed Procedure Step Description	(0040,0254)	3/3 ³	3/2			
Performed Procedure Type Description	(0040,0255)	3/3 ³	3/2		\boxtimes	

Description / Module	Tag	Type N-CREATE SCU/SCP	Type N-SET SCU/SCP	Require ment Type Final State ²	Supported by Windows NT Edi- tion	Supported by Unix Edition
Procedure Code Sequence	(0008,1032)	3/3 ³	3/2		\boxtimes	
>Code Value	(0008,0100)	1C/1 (Required if Sequence Item is present)	1C/1 (Required if Se- quence Item is present)			
>Coding Scheme Designator	(0008,0102)	1C/1 (Required if Sequence Item is present)	1C/1 (Required if Se- quence Item is present)		\boxtimes	
>Code Meaning	(0008,0104)	3/3	3/3		\boxtimes	
Performed Procedure Step End Date	(0040,0250)	3/3 ³	3/1	1		
Performed Procedure Step End Time	(0040,0251)	3/3 ³	3/1	1	\boxtimes	
Performed Procedure Step End Time	(0040,0251)	3/3 ³	3/1	1	\boxtimes	
Comments on the Performed Procedure Step	(0040,0280)	3/3	3/3			
Performed Procedure Step Discontinuation Reason Code Sequence	(0040,0281)	3/3	3/3		\boxtimes	
>Code Value	(0008,0100)	1C/1 (Required if Sequence Item is present)	1C/1 (Required if Se- quence Item is present)			
>Coding Scheme Designator	(0008,0102)	1C/1 (Required if Sequence Item is present)	1C/1 (Required if Se- quence Item is present)			
>Code Meaning	(0008,0104)	3/3	3/3		\boxtimes	
Image Acquisition Results					\boxtimes	
Modality	(0008,0060)	1/1	Not allowed		\boxtimes	

Description / Module	Tag	Type N-CREATE SCU/SCP	Type N-SET SCU/SCP	Require ment Type Final State ²	Supported by Windows NT Edi- tion	Supported by Unix Edition
Study ID	(0020,0010)	$3/3^{3}$	Not allowed			
Performed Protocol Code Sequence	(0040,0260)	3/3 ³	3/2			
>Code Value	(0008,0100)	1C/1 (Required if Sequence Item is present)	1C/1 (Required if Sequence Item is present)			
>Coding Scheme Designator	(0008,0102)	1C/1 (Required if Sequence Item is present)	1C/1 (Required if Sequence Item is present)			
>Code Meaning	(0008,0104)	3/3	3/3			
Performed Series Sequence	(0040,0340)	3/3 ³	3/1	14		
>Performing Physician's Name	(0008,1050)	3/3 ³	3/3 ³	2	\boxtimes	
>Performing Physician Identification Sequence	(0008,1052)	3/3	3/3		\boxtimes	
>>Person Identification Code Sequence	(0040,1101)	1/1	1/1		\boxtimes	
>>>Code Value	(0008,0100)	1C/1 (Required if Sequence Item is present)	1C/1 (Required if Sequence Item is present)			
>>>Coding Scheme Designator	(0008,0102)	1C/1 (Required if Sequence Item is present)	1C/1 (Required if Sequence Item is present)			
>>>Code Meaning	(0008,0104)	3/3	3/3		\boxtimes	
>>Person's Address	(0040,1102)	3/3	3/3		\boxtimes	

The Performed Series Sequence (0040,0340) may not be empty (zero length) at the time that the Performed Procedure Step Status (0040,0252) is N-SET to a value of COMPLETED or DISCONTINUED. In other words a Series must exist for every Performed Procedure Step, though it may contain no Images or Standalone objects, if none were created, as described in F.7.2.2.2. (DICOM Standard).

Description / Module	Tag	Type N-CREATE SCU/SCP	Type N-SET SCU/SCP	Require ment Type Final State ²	Supported by Windows NT Edi- tion	Supported by Unix Edition
>>Person's Telephone Numbers	, ,	3/3	3/3		\boxtimes	
>>Institution Name	(0008,0080)	1C/1	1C/1		\boxtimes	
>>Institution Address	(0008,0081)	3/3	3/3		\boxtimes	
>>Institution Code Sequence	(0008,0082)	1C/1	1C/1			
>>>Code Value	(0008,0100)	1C/1 (Required if Sequence Item is present)	1C/1 (Required if Sequence Item is present)			
>>>Coding Scheme Designator	(0008,0102)	1C/1 (Required if Sequence Item is present)	1C/1 (Required if Sequence Item is present)			
>>>Code Meaning	(0008,0104)	3/3	3/3		\boxtimes	
>Protocol Name	(0018,1030)	1C/1 (Required if Sequence Item is present)	1C/1 (Required if Se- quence Item is present)	1	\boxtimes	
>Operator's Name	(0008,1070)	3/3 ³	3/33	2	\boxtimes	
>Operator Identification Sequence	, , ,	3/3	3/3		\boxtimes	
>>Person Identification Code Sequence	(0040,1101)	1/1	1/1		\boxtimes	
>>>Code Value	(0008,0100)	1C/1 (Required if Sequence Item is present)	1C/1 (Required if Sequence Item is present)		\boxtimes	
>>>Coding Scheme Designator	(0008,0102)	1C/1 (Required if Sequence Item is present)	1C/1 (Required if Sequence Item is present)		×	
>>>Code Meaning	(0008,0104)	3/3	3/3			

Description / Module	Tag	Type N-CREATE SCU/SCP	Type N-SET SCU/SCP	Require ment Type Final State ²	Supported by Windows NT Edi- tion	Supported by Unix Edition
>>Person's Address	(0040,1102)	3/3	3/3		\boxtimes	
>>Person's Telephone Numbers	(0040,1103)	3/3	3/3			
>>Institution Name	(0008,0080)	1C/1	1C/1		\boxtimes	
>>Institution Address	(0008,0081)	3/3	3/3		\boxtimes	
>>Institution Code Sequence	(0008,0082)	1C/1	1C/1			
>>>Code Value	(0008,0100)	1C/1 (Required if Sequence Item is present)	1C/1 (Required if Sequence Item is present)		\boxtimes	
>>>Coding Scheme Designator	(0008,0102)	1C/1 (Required if Sequence Item is present)	1C/1 (Required if Sequence Item is present)			
>>>Code Meaning	(0008,0104)	3/3	3/3			П
>Series Instance UID	(0020,000E)	1C/1 (Required if Sequence Item is present)	1C/1 (Required if Se- quence Item is present)	1		
>Series Description	(0008,103E)	3/33	$3/3^{3}$	2	\boxtimes	
>Retrieve AE Title	(0008,0054)	3/3 ³	3/3 ³	2		
>Referenced Image Sequence	(0008,1140)	3/3³	3/3³	See F.7.2.2. 2. (DICO M Stan- dard)	\boxtimes	
>>Referenced SOP Class UID	(0008,1150)	1C/1 (Required if Sequence Item is present)	1C/1 (Required if Se- quence Item is present)		\boxtimes	

Description / Module	Tag	Type N-CREATE SCU/SCP	Type N-SET SCU/SCP	Require ment Type Final State ²	Supported by Windows NT Edi- tion	Supported by Unix Edition
>>Referenced SOP Instance UID	(0008,1155)	1C/1 (Required if Sequence Item is present)	1C/1 (Required if Se- quence Item is present)			
>Referenced Non-Image Composite SOP Instance Sequence	(0040,0220)	3/3 ³	3/3 ³	See F.7.2.2. 2. (DICO M Stan- dard)		
>>Referenced SOP Class UID	(0008,1150)	1C/1 (Required if Sequence Item is present)	1C/1 (Required if Se- quence Item is present)			
>>Referenced SOP Instance UID	(0008,1155)	1C/1 (Required if Sequence Item is present)	1C/1 (Required if Se- quence Item is present)		\boxtimes	
>All other attributes from Performed Series Sequence		3/3	3/3			
All other attributes from Radiation Dose Module and Billing and Material Code Module		3/3	3/3		\boxtimes	

In the event of an successful N-CREATE and N-SET operation, MCPPS saves all UIDs identifying the received performed procedure step in the RIS and uses the Study Instance UID and the patient information for trying to build a link between the performed procedure step and a scheduled procedure step/study object in the RIS. The RIS may use these UIDs to move the images at a later time.

The SCP behaviour as a result of receiving the Performed Procedure Step information consists of storing the data assigned to the PPS SOP Instance in the RIS database. The PPS SOP Instance will remain in the RIS database – there is no deletion mechanism in place. After receiving a PPS SOP Instance with status COMPLETED or DISCONTINUED the corresponding SPS is flagged as completed or discontinued respectively.

MCPPS returns one of the following status codes to indicate an unsuccessful N-CREATE/N-SET:

Table 6-3 Reponse Codes

Response Code	Status	Further Meaning
0000	Success	Receiving and processing of PPS was successfully.
0111	Duplicate SOP Instance	The new managed SOP Value supplied by the invoking DIMSE-service-user was already registered for a managed SOP Instance of the specified SOP Class.
0106	Invalid Attribute value	The Attribute Value specified was out of range or otherwise inappropriate.
B102	Calling Error	Any other error during parsing message was encountered.
B101	Refused-Attribute empty	A required Attribute Value was empty (Type 1).
B100	Refused-Attribute missing	A required Attribute was missing (Type 1 and 2).
B200	Refused-Attribute not allowed	An Attribute was included in the message, which is not defined within Table F.7.2-1 of the DICOM Standard.
0110	Processing Failure	A general failure in processing the operation was encountered.
0112	No such SOP Instance	The SOP Instance was not recognized.

6.2.2.1.2.2 Presentation Context Acceptance Criterion

MCPPS (SCP) will always accept a Presentation Context for the Modality Performed Procedure SOP Class with the DICOM Default Transfer Syntax.

MCPPS (SCP) will accept any number of presentation contexts specified in Table 6-2 Acceptable Presentation Contexts for MCPPS. MCPPS will examine proposed Presentation contexts in the order proposed. For the presentation contexts of the same abstract syntax but different transfer syntaxes, only one of these presentation contexts will be accepted with the most preferred transfer syntax chosen by MCPPS. The policy of making this choice is described in the next section.

6.2.2.1.2.3 Transfer Syntax Selection Policy

MCPPS (SCP) selects the transfer syntax to accept for receiving a Performed Procedure Step with the following general rules: First of all, it prefers a transfer syntax which provides the explicit VR representation. After the VR choice has been made, MCPPS (SCP) tries to select the transfer syntax using following preference in descending order:

- 1. Explicit VR Little Endian
- 2. Explicit VR Big Endian
- 3. Implicit VR Little Endian

Different Transfer Syntaxes will not be selected.

6.2.3 Association Initiation Policy

MCPPS attempts to initiate a new association to a peer PPS SCP each time it receives a valid N-CREATE/N-SET message.

6.2.3.1 Real-World Activity MPPS SCU

6.2.3.1.1 Associated Real-World Activity

If MCPPS (SCP) receives a valid Modality Performed Procedure Step SOP instance MCPPS (SCU) forwards the information - if configured - to a third device.

6.2.3.1.2 Presentation Context Table

MCPPS (SCU) will propose the Presentation Contexts shown in Table 6-4.

Table 6-4 Proposed Presentation Contexts of MCPPS

	Presentation Context Table								
Abstr	ract Syntax	Transfer	r Syntax	Role	Extended				
Name	UID	Name UID			Negotiation				
Modality Per-	1.2.840.10008.3.1.2.3.3	DICOM Implicit VR	1.2.840.10008.1.2	SCU	None				
formed Procedure		Little Endian							
Step SOP Class		DICOM Explicit VR	1.2.840.10008.1.2.1						
		Little Endian							
		DICOM Explicit VR	1.2.840.10008.1.2.2						
		Big Endian							

6.2.3.1.2.1 SOP Specific Conformance

MCPPS provides the Standard Conformance to the DICOM Modality Performed Procedure Step Service Class as an SCU (see 6.2.2.1.2.1). MCPPS does not provide extended negotiation. The SCU behaviour as a result of receiving the Performed Procedure Step information (by PPS-Manager SCP) consists of forwarding the data to a third device. In case the association could not be established or the response code from the third system is unequal Success (0000) the PPS information objects are queued and the PPS-Manager SCU attempts later to forward the information. This is repeated until the data could be forwarded successfully or the system administrator deletes the PPS object from the queue.

7 COMMUNICATION PROFILES

7.1 SUPPORTED COMMUNICATION STACKS

MedoraCOM provides DICOM V3.0 TCP/IP Network Communication Support as defined in PS 3.8.

7.1.1 TCP/IP Stack

MedoraCOM inherits its TCP/IP stack from the base operating system upon which it executes.

7.1.2 Physical Media Support

MedoraCOM is indifferent to the physical medium over which TCP/IP executes. Support for the physical network medium is provided by the underlying base operating system.

8 CONFIGURATION

MedoraCOM Server (MCSRV), MedoraCOM Key Image Storage Sever (MCKIS) and MedoraCOM PPSManager SCP (MCPPS) can be configured for the TCP/IP port number on which it will listen for incoming TCP/IP connections.

MedoraCOM Image Query/Retrieve Server (MCQRS) and MedoraCOM PPSManager SCU (MCPPS) can be configured for the TCP/IP port number on which it will try to connect to a remote AE.

9 SUPPORT OF EXTENDED CHARACTER SETS

MedoraCOM supports the ISO-IR 100 character set in addition to the default character repertoire.

10CODES AND CONTROLLED TERMINOLOGY

All code sequences in the MWL response are configurable for the specific institution. The user is able to add and change these values using the Centricity RISi application. Thus the value for Coding Scheme Designator (0008,0102) is always 'L'.

11SECURITY PROFILES

The product does not conform to any defined DICOM Security Profiles.

It is assumed that the product is used within a secured environment. It is assumed that a secured environment includes at a minimum:

- 1. Firewall or router protections to ensure that only approved external hosts have network access to the product.
- 2. Firewall or router protections to ensure that the product only has network access to approved external hosts and services.
- 3. Any communications with external hosts and services outside the locally secured environment use appropriate secure network channels (such as a Virtual Private Network (VPN))